

# UT-63328M-HV-S-SFP Managed Layer 3 Industrial Ethernet Switch User Manual

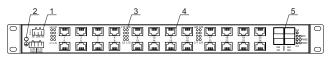
## I. Product Introduction

These series of industrial rackmount Ethernet switches are designed to meet the rigorous demands for industry. They can provide 24 Fast Ethernet copper ports most and 2 fiber port. The features of redundant ring, advanced management and 110/220V AC/DC isolated redundant power supplies increase the reliability.

# II. Panel Layout



1. Rack Mounting Kit 2. Console port 3. LEDs



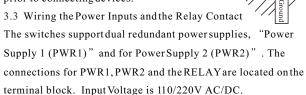
- 4. Grounding screw
- 7. 10/100BaseT(X) RJ45 ports
- 5. Relayinput
- 6. Power input

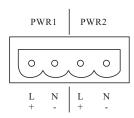
## III. Installation

3.1 Rack mounting

Use four screws to attach the PT switch to a standard rack.

3.2 Grounding the switch
Run the round connection from the
ground screw to the grounding surface
prior to connecting devices.






#### 3.4 Alarm relay connection

Relay output with current carrying capacity is 1A@ 12VDC.

#### 3.5 Connecting to the network

Attach network cables to the switch according to the requirements.

# IV. LED Description



LED	Status	Description
STA	Green	System Ready
	Off	System down
PWR1	Green	Power Applied
PWR2	Off	No Power
L1-L24	Green	Link
G1-G4	Blinking	Activity
G1-G4	Off	No connection

# V. Ports

Grounding

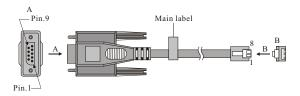
The RJ45 copperports are defined as follows

MDI Port Pinouts	
Pin	Signal
1	Tx+
2	Tx-
3	Rx+
6	Rx-

MDI-X Port Pinouts		
Pin	Signal	
1	Rx+	
2	Rx-	
3	Tx+	
6	Tx-	



#### Console Port



RJ-45	Signal	DB9 Pin
3	RXD	2
6	TXD	3
4、5	GND	5

# **VI. Default Settings**

## 6.1 Console Port (DB9 Male)

Serial baud rate: 115200

Data Bits: 8 Parity: NONE Stop bits: 1

Flow Control: NONE

## 6.2 Network Settings

IP address: 192.168.19.16 Subnet Mask: 255.255.255.0 Gateway: 192.168.19.1

## 6.3 Default Security

User Name: admin Password: admin

#### 6.4 VLAN

All Ports are members of VLAN 1

# **W.Packing list**

Name	Number(unit)
Switch	1PCS
SFP Terminals	2PCS
Chinese instructions	1PCS
English instructions	1PCS
warranty card	1PCS
Certificate of product	1PCS
Console Cable	1PCS
CD	1PCS
Screw	6PCS
fixing slice	2PCS